
My Experience Voting Absentee by Mail


By Betty Gregory
League of Women Voters of the
Columbia Area



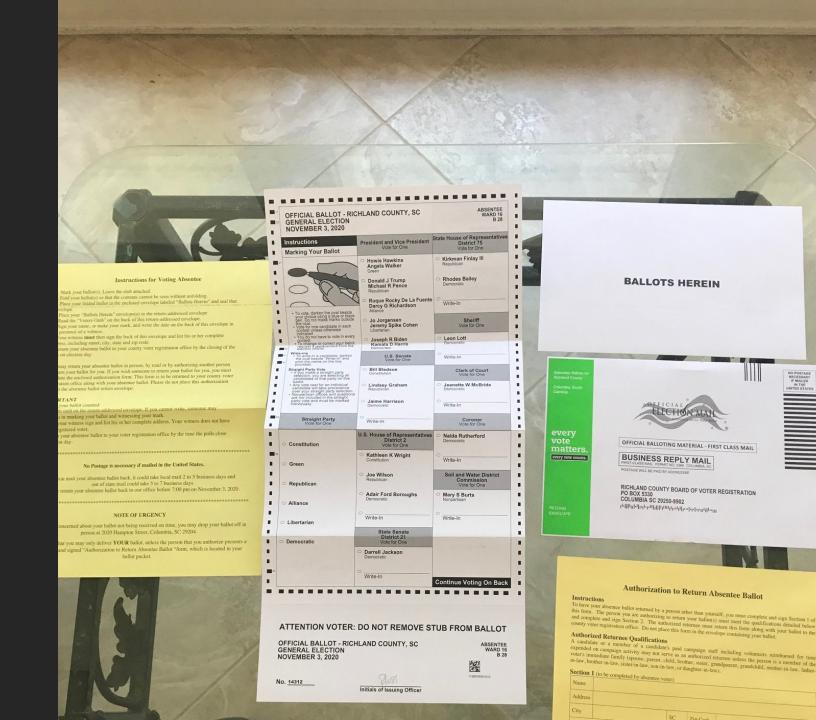


Ballot came in the mail!

Opening outside envelope



5 items: helpful instructions, ballot, 2 required envelopes, yellow authorization form only needed if someone will deliver ballot for you



Read!

Instructions for Voting Absentee

- 1. Mark your ballot(s). Leave the stub attached.
- 2. Fold your ballot(s) so that the contents cannot be seen without unfolding.
- 3. Place your folded ballot in the enclosed envelope labeled "Ballots Herein" and seal that envelope.
- 4. Place your "Ballots Herein" envelope(s) in the return-addressed envelope.
- 5. Read the "Voters Oath" on the back of this return-addressed envelope.
- 6. Sign your name, or make your mark, and write the date on the back of this envelope in the presence of a witness.
- 7. Your witness **must** then sign the back of this envelope and list his or her complete address, including street, city, state and zip code.
- 8. Return your absentee ballot to your county voter registration office by the closing of the polls on election day.

You may return your absentee ballot in person, by mail or by authorizing another person to return your ballot for you. If you wish someone to return your ballot for you, you must complete the enclosed authorization form. This form is to be returned to your county voter registration office along with your absentee ballot. Please do not place this authorization form in the absentee ballot return envelope.

IMPORTANT

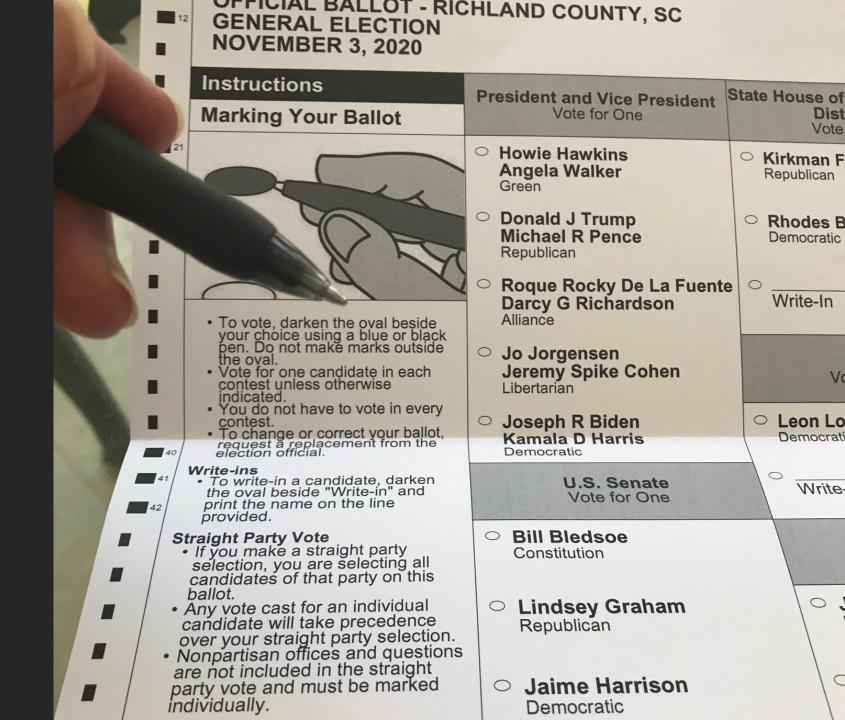
To have your ballot counted:

- 1. Sign the oath on the return-addressed envelope. If you cannot write, someone may assist you in marking your ballot and witnessing your mark.
- 2. Have your witness sign and list his or her complete address. Your witness does not have to be a registered voter.
- 3. Return your absentee ballot to your voter registration office by the time the polls close on election day..

No Postage is necessary if mailed in the United States.

If you mail your absentee ballot back, it could take local mail 2 to 5.1

Complete both sides of ballot with pen.



Don't forget the school board races.

School Board District 1 At Large Vote for up to Two

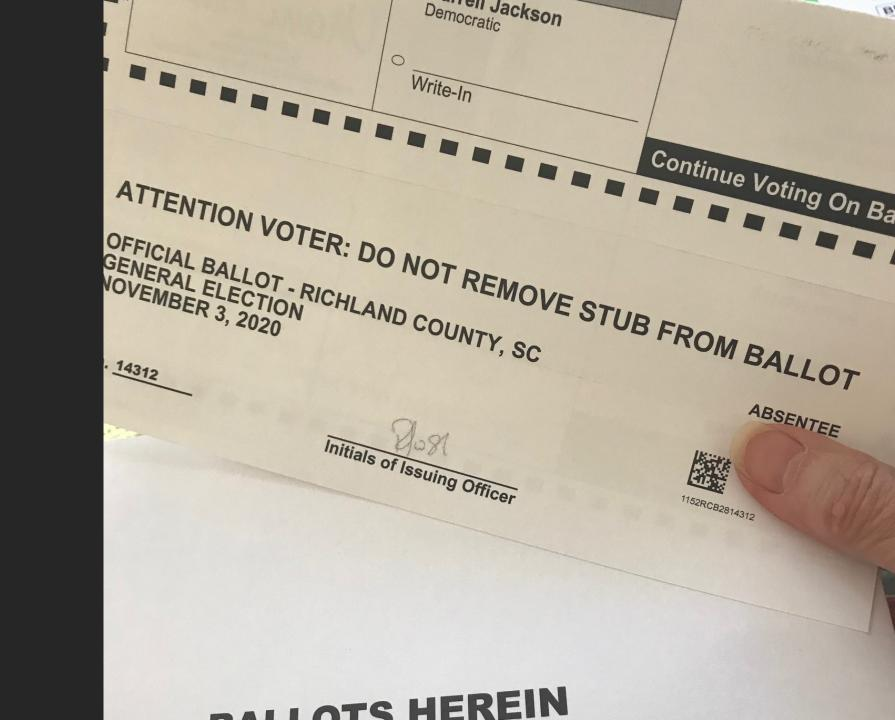
O John Adams
Nonpartisan

П

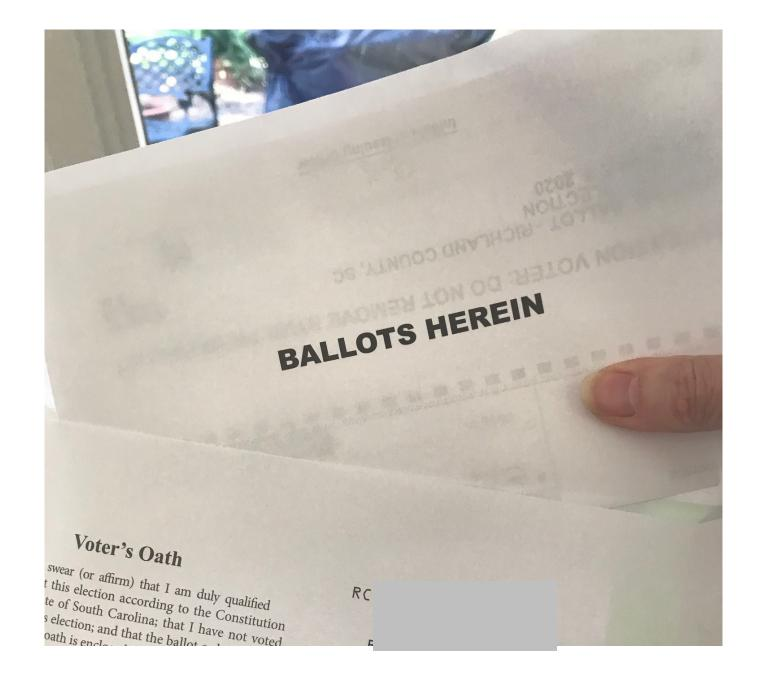
П

- Angela Clyburn Nonpartisan
- Shea Harley Nonpartisan
- Jonathan Milling
 Nonpartisan
- Tamika Myers
 Nonpartisan
- Raquel Thomas
 Nonpartisan

Place ballot in Ballots Herein envelope.

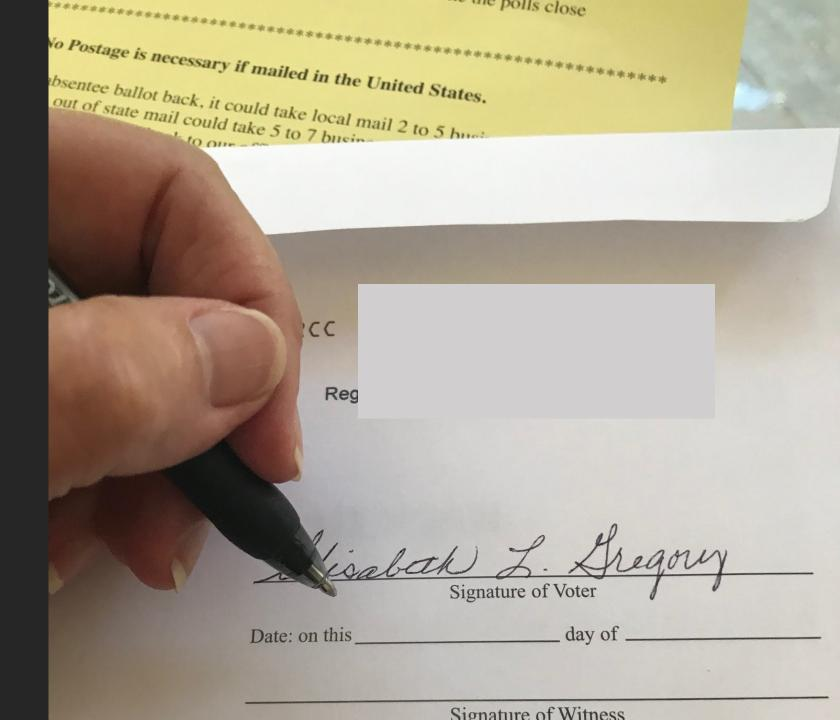


Place BALLOTS
HEREIN envelope
in the envelope
addressed to the
Richland County
Board of Voter
Registration.

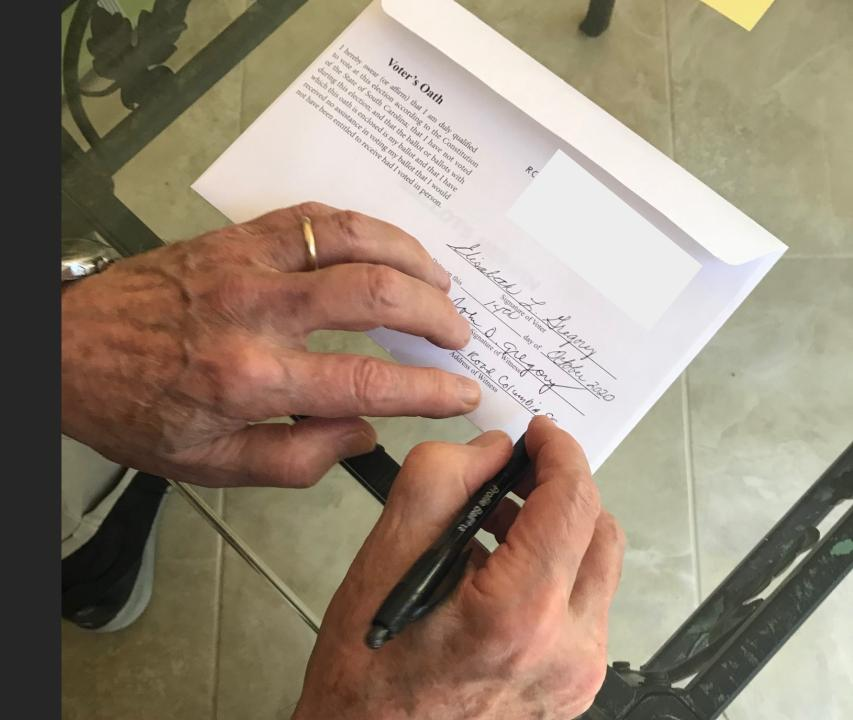


Read, sign, and date back of envelope.

Make sure your signature matches your photo ID.




Witness signature and address are required! Any human with an address can be a witness.



Mail your ballot or take yourself to the Richland County Administration Building, 2020 Hampton Street, Columbia, or any satellite location by November 2.



At 2020 Hampton Street drop off your ballot at tent in parking lot. You can walk up or drive by.



Ballot dropped off and proud to wear my sticker!

