Infrastructure: How do you prioritize upkeep versus expansion?

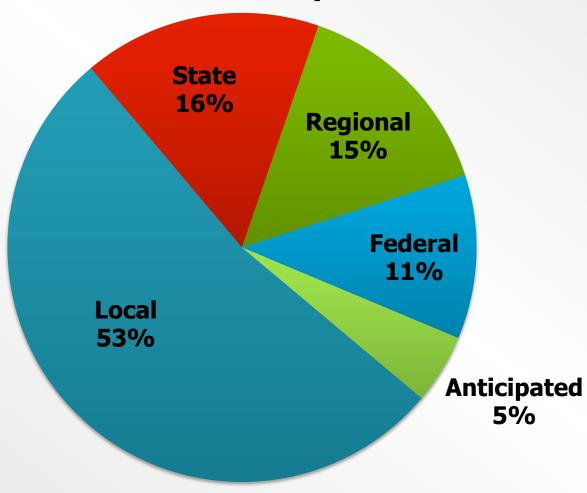
February 6, 2016 League of Women Voters Bay Area League Day 2016

Alix Bockelman
Deputy Executive Director, Policy
Metropolitan Transportation Commission



Plan Bay Area Revenues: \$292 Billion Total

Total Revenue by Source

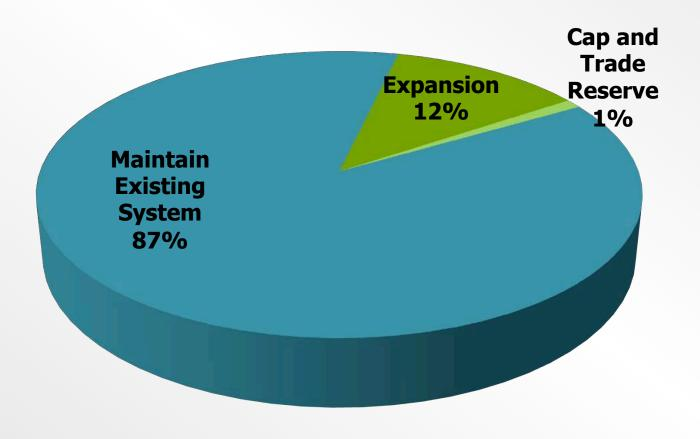




Aging Pains

Plan Bay Area Investment Strategy

Expenditures by Function (Total revenues: \$292 Billion)

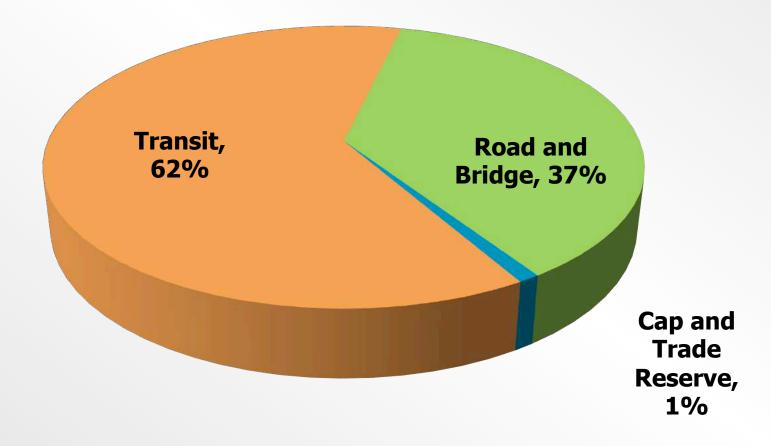




Transit Focus

Plan Bay Area Investment Strategy

Expenditures by Mode (Total revenues: \$292 Billion)

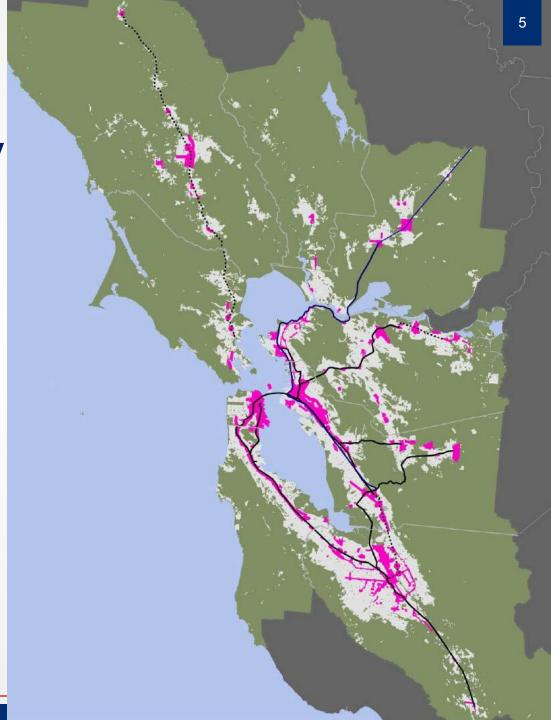




Focused Growth

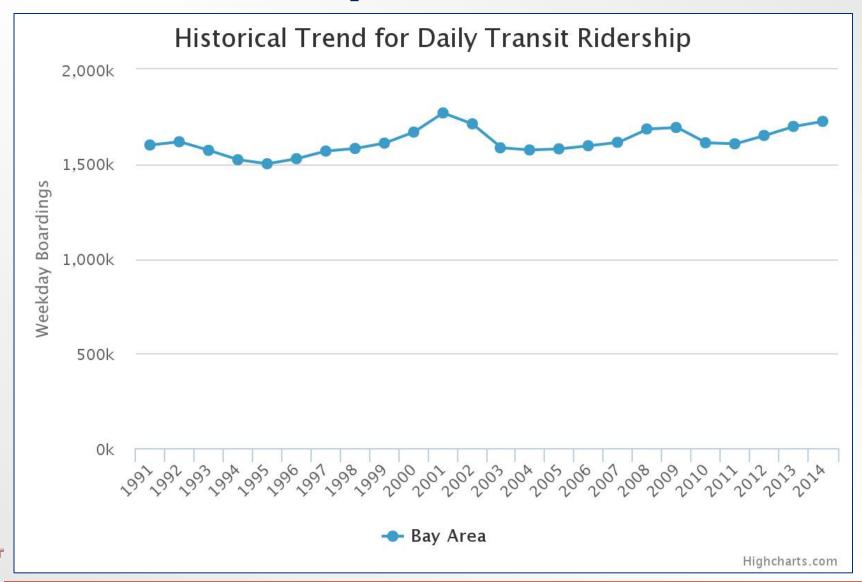
Regional Growth Strategy

- Non-urbanized land
- Urbanized land
- PDAs
 - Less than 5% of region's land
 - Nearly 80% of new homes
 - Over 60% of new jobs





Transit Ridership





Regional Transit Expansion Policy

(MTC Resolution 3434)

Open for Service:

- Caltrain Express: Baby Bullet
- Regional Express Bus

- BART Oakland Airport Connector
- Expanded Ferry Service

Under Construction:

- BART to Warm Springs
- East Bay Bus Rapid Transit (AC Transit)
- East Contra Costa BART Extension (eBART)
- Transbay Transit Center Phase 1

- Van Ness Bus Rapid Transit (Muni)
- Alum Rock/Santa Clara Bus Rapid Transit (VTA)
- BART to Silicon Valley Phase 1
- Sonoma-Marin Area Rail Transit (SMART)
- Muni Central Subway



Transit Investments



SMART Train




BART Oakland Airport Connector



Transit Investments




BART Warm Springs / South Fremont Station



Transbay Transit Center



Roadway Investments



Caldecott Tunnel 4th Bore



Express Lane Construction



Local Streets and Roads



Core Capacity

- Focus on Muni, BART, and AC Transit (80% of riders)
- Modernize, increase capacity, and improve reliability
- Fleet replacement & expansion, facilities, systems



BART "Fleet of the Future"



Muni Metro – New Trains

